Motor Operated Auto Drain ADM200 Series

Reliably discharges even highly viscous drain

 Highly resistant to dust and highly viscous drain, the valve opens and closes reliably to discharge the drain.

High drain discharge capacity

- With a large discharge port, a large amount of drain can be discharged in a single operation.
- Elimination of residual drain inside the tank and pipes prevents the generation of foreign matter such as dried rust or drain, which could adversely affect the equipment located on the outlet side.

Low power consumption: 4 W

- A long pipe can also be connected to the discharge port.
- Can be connected directly to a compressor.



Model/Specifications

Model	ADM200-□□-□	
Fluid	Air	
Max. operating pressure	1.0 MPa	
Proof pressure	1.5 MPa	
Ambient and fluid temperature	-5 to 60°C (No freezing)	
Operating cycle*	1 time in a minute (Standard)	
Operating time	2 sec./time (Standard)	
Power source	100, 200 VAC 51/60 Hz, Other	
Power consumption	4 W	
Port size	IN: 3/8, 1/2	
FUIT SIZE	OUT: 3/8	
Weight	550 g	

* If the operating cycle is twice in a minute (operating time 2 sec. x 2) operating time is 4 sec. each minute.

⚠ Specific Product Precautions

Be sure to read this before handling the products.

Refer to back page 50 for Safety Instructions and pages 6 to 8 for Air Preparation Equipment Precautions.

Mounting

∧ Warning

- Install this product after discharging the drainage that has already accumulated in the tank. Otherwise, it could lead to malfunction.
- Install this product, so that the drain port could face downwards. Otherwise, it could lead to malfunction.

∧ Caution

Provide a stop valve before the ADM200 to facilitate maintenance and inspection.

Piping


⚠ Warning

Piping should be done under the following conditions in order to prevent malfunction. For drain piping, use a pipe whose I.D. is not less than ø5 and length not more than 5 m.Avoid riser piping.

Maintenance

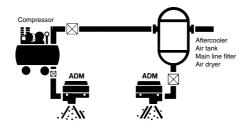
If the valve becomes clogged with debris, press the manual button to flush out the debris. Otherwise, it could lead to malfunction.

How to Order

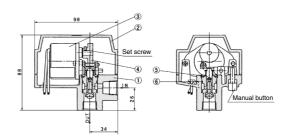


Motor Operated Auto Drain ADM200 Series

Mounting Example



Construction/Dimensions



Component Parts

No.	Description	Material	Note
1	Body	Aluminum die-casted	Chrome treated
2	Сар	Aluminum die-casted	Chrome treated

Replacement Parts

No.	Description	Material	Part no.
3	Motor	_	Voltage D126J45-29 (100 VAC) D126J45-31 (200 VAC) D126J45-33 (240 VAC) D126J45-30 (110 VAC) D126J45-32 (220 VAC) 812PG-DC24V (24 VDC)
4	Cam	Cast steel	Operating time 201324 (NiI) 201325 (4) 201326 (6) 201327 (8)
5	Valve assembly	Brass, NBR	20137-1A
6	O-ring	NBR	KA01323

HAA HAW

> AT IDF IDU

IDF | FS

IDFB

IDH

ID IDG

IDK

AMG

AFF AM

AMD

АМН

AME AMF

ZFC

SF SFD

LLB

AD□

GD